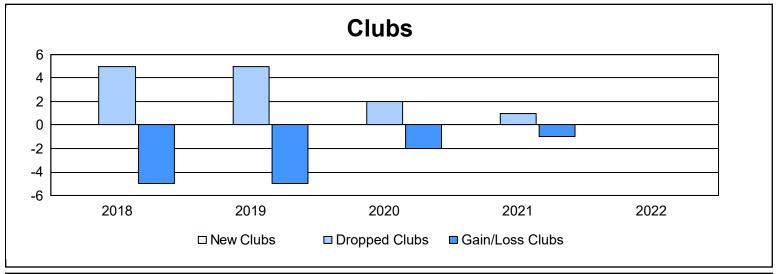
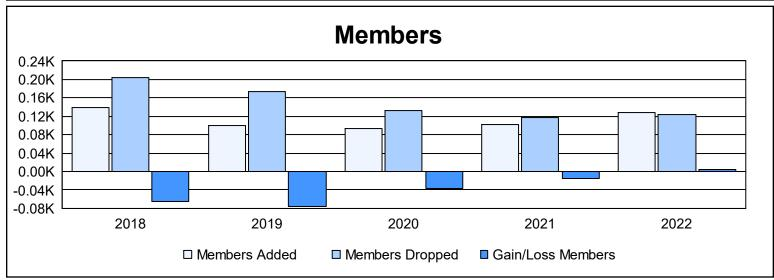
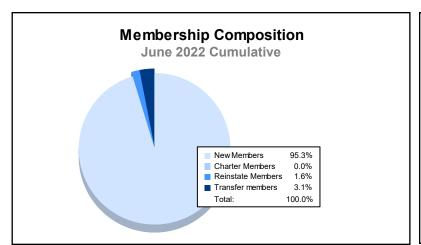
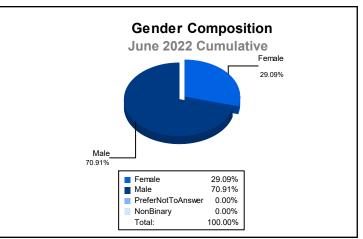
District 2 E1 As of June 2022 Cumulative

| Year | New Clubs | Dropped Clubs | Gain/ Loss Clubs | New Members | Charter Members | Reinstate Members | Transfer Members | Total Member Added | Total Members Dropped | Gain/ Loss Members |
|-----------|--------------|------------------|------------------------|----------------|--------------------|----------------------|---------------------|--------------------------|-----------------------------|--------------------------|
| 2017-2018 | 0 | 5 | -5 | 130 | 1 | 3 | 5 | 139 | 205 | -66 |
| 2018-2019 | 0 | 5 | -5 | 93 | 0 | 2 | 4 | 99 | 174 | -75 |
| 2019-2020 | 0 | 2 | -2 | 80 | 0 | 7 | 7 | 94 | 132 | -38 |
| 2020-2021 | 0 | 1 | -1 | 96 | 0 | 4 | 3 | 103 | 118 | -15 |
| 2021-2022 | 0 | 0 | 0 | 121 | 0 | 2 | 4 | 127 | 123 | 4 |
| Average | 0 | 3 | -3 | 104 | 0 | 4 | 5 | 112 | 150 | -38 |









MBR0065 Page 2 of 2 3/8/2023 9:26:13AM